DATE: 08/11/2004

cosmo

ELECTRONICS CORPORATION

SMD LED:

KL-150UYX

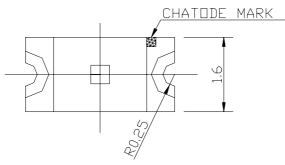
NO. 61L30006 REV.

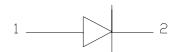
SHEET 1 OF 9

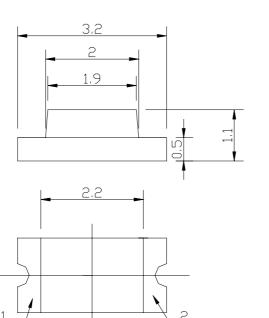
1

UNIT:MM

TOLERANCE: ±0.25







Part No.	Emitting Color	Material	Lens Type	I (IF=2) MIN (mcd)	V 0mA) TYP (mcd)	Viewing Angle 2 θ 1/2
KL-150UYG	Super brightness yellow	AlGaInP	Water Clear	30	60	120°

DATE: 08/11/2004

cosmo

ELECTRONICS CORPORATION

SMD LED:

KL-150UYX

NO. 61L30006

REV.

SHEET 2 OF 9

SHEET 2 OF 7		
Yellow		
D)	Unit	

Absolute maximum ratings (TA=25°C)		QY Yellow (AlGaInP)	
Reverse voltage	V_R	5	V
Forward current	$\mathbf{I}_{\mathbf{F}}$	30	
Forward current(Peak) IFP		100	mA
1/10 Duty Cycle,0.1ms Pulse Width			
Power dissipation	$\mathbf{P}_{\mathbf{d}}$	50	mW
LED LAMPS:			
Operating temperature	Тор	-40~+85	$^{\circ}$
Storage temperature	Tst	-40~+85	$^{\circ}$
LED DISPLAYS:			
Operating temperature	TA	-40~+85	$^{\circ}$
Storage temperature	Tstg	-40~+85	$^{\circ}$

Operating characteristics (TA=25°C)		QY Yellow (AlGaInP)	Unit
Forward voltage(typ.) IF=20mA	VF	2.0	V
Forward voltage(max.) IF=20mA	$\mathbf{V}_{\mathbf{F}}$	2.6	V
Reverse current(max.) V _R =5V	Ir	10	uA
Wavelength at dominant emission(typ.)	λъ	590	nm
I _F =20mA Wavelength at peak emission(typ.)	λР	592	nm
IF=20mA Spectral line half-width	Δλ	20	nm
IF=20mA Capacitance VF=0V,f=1MHz	C	33	pF

DATE: 08/11/2004

cosmo

ELECTRONICS CORPORATION

SMD LED:

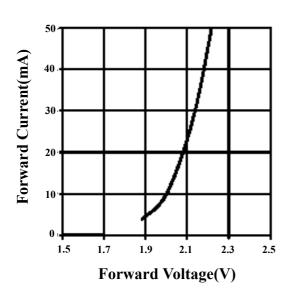
KL-150UYX

NO.61L30006

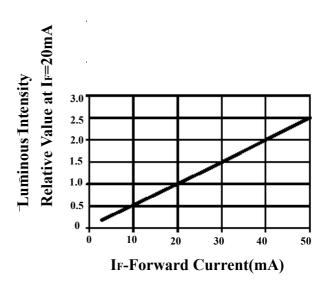
.....

SHEET 3 OF 9

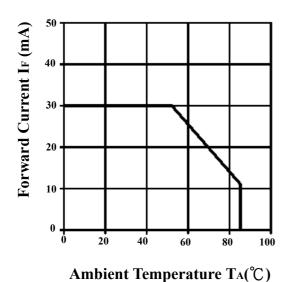
REV.



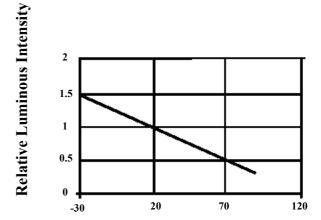
Forward Current Vs. Forward Voltage



Luminous Intensity Vs. Forward Current



Forward Current
Derating Curve



Ambient Temperature T_A(°C)

Luminous Intensity Vs. Ambient Temperature

DATE: 08/11/2004

cosmo

ELECTRONICS CORPORATION

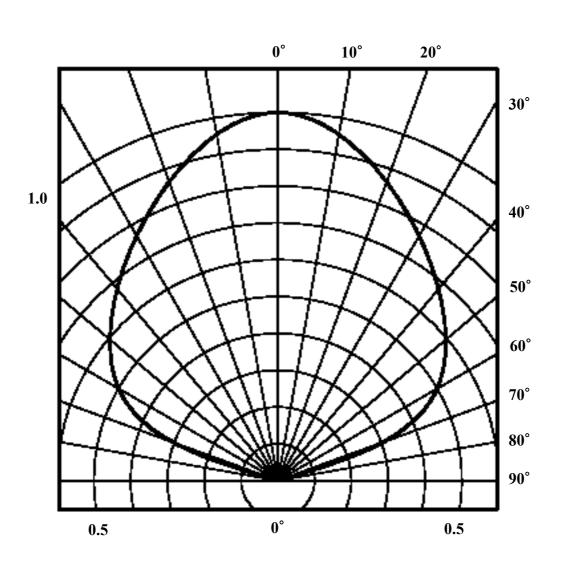
SMD LED:

KL-150UYX

NO. 61L30006

SHEET 4 OF 9

REV.



View Angle 2 *∂* 1/2=120°

DATE: 08/11/2004

cosmo

ELECTRONICS CORPORATION

SMD LED:

KL-150UYX

NO. 61L30006

REV.

SHEET 5 OF 9

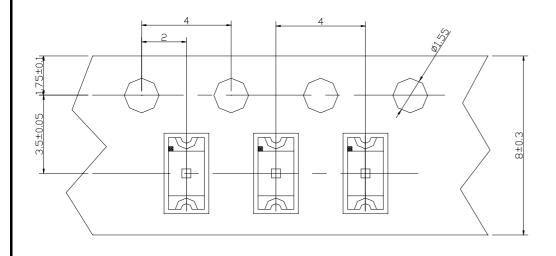
1

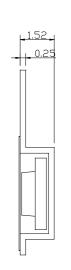
UNIT:MM

TOLERANCE: ±0.25

TYPE PACKAGE:2000 OR 1000PCS/REEL

REEL.TT":14mmTYP





DATE: 08/11/2004

cosmo

ELECTRONICS CORPORATION

SMD LED:

KL-150UYX

NO. 61L30006

REV.

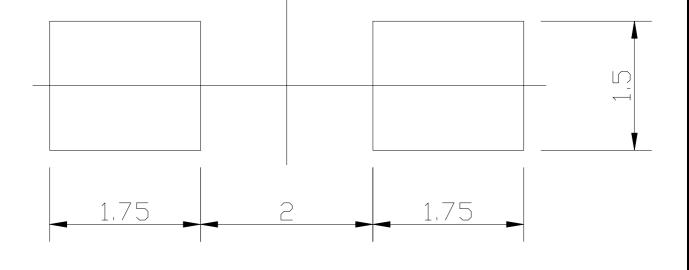
SHEET 6 OF 9

1

UNIT:MM

The following soldering patterns are recommended for reflow-soldering:

For reflow soldering



DATE: 08/11/2004

cosmo

ELECTRONICS CORPORATION

SMD LED:

KL-150UYX

NO. 61L30006

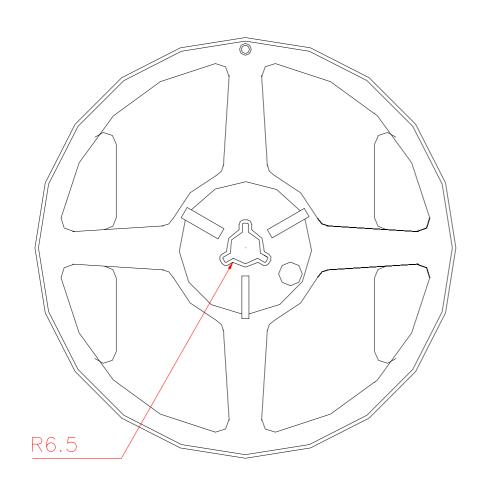
REV.

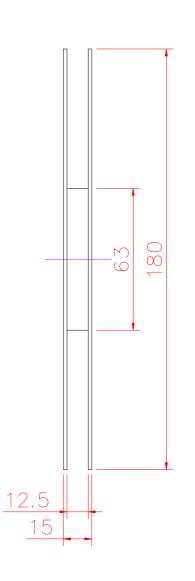
SHEET 7 OF 9

1

UNIT:MM

TOLERANCE: ±0.25





DATE: 08/11/2004

cosmo

ELECTRONICS CORPORATION

SMD LED:

KL-150UYX

NO. 61L30006

REV.

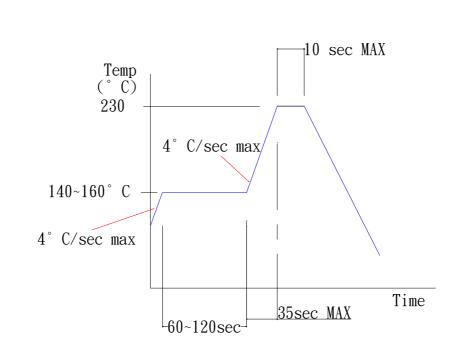
SHEET 8 OF 9

1

SOLDERING

SMT REFLOW SOLDERING INSTRUCTIONS





SOLDERING INSRTUCTIONS							
	DIP AND WAVE SOLDERING			IRON SOLDERING(WITH 1.5mm IRON TIP)			
TYPES	TEMPERATURE OF THE SOLDERING BATH	MAXLMUM SOLDERING TIME	DISTANCE FORM SOLDER JOINT TO CASE	TEMPERATURE OF SOLDERING IRON	MAXLMUM SOLDERING TIME	DISTANCE FROM SOLDER JOINT TO CASE	
LEDS	≦260 ℃	3S	>2mm	≦260 ℃	3S	>2mm	
	≦260 ℃	5S	>4mm	≦260 ℃	5S	>4mm	
DISPLAYS	≦260 ℃	3S	>2mm	≦260 ℃	3S	>2mm	
DISPLAYS	≦260 ℃	3S	>2mm	≦260 ℃	3S	>2mm	

DATE: 08/11/2004

cosmo

ELECTRONICS CORPORATION

SMD LED:

KL-150UYX

NO. 61L30006

REV.

SHEET 9 OF 9

1

SMD HANDLING AND APPLICATION PRECAUTIONS

STORAGE

(1.1)It is recommended to store the devices in accordance with the following conditions:

Humidity: 60%RH Max.

Temperature: $5^{\circ}\text{C} \sim 30^{\circ}\text{C}$ ($41^{\circ}\text{F} \sim 86^{\circ}\text{F}$)

(1.2)Shelf life in sealed bag: 12 month at $<5^{\circ}\text{C} \sim 30^{\circ}\text{C}$ and <30%RH.

After the package is opened, the products should be used within 72hrs.

Or they should be kept at $\leq 20\%\text{RH}$ in zip -locked sealed bags.

DRY PACK AND BAKING

SMD LEDs are MOISTURE SENSITIVE devices. Avoid absorbing moisture at any time during transportation and/or storage. It is recommended to bake before soldering when the pack is unsealed after 72 hrs, or any suspicious moisture being found. Bake devices in accordance with the following conditions:

- (a) $60\pm3^{\circ}$ C x (12~24hrs) and <5%RH, taped reel type
- (b) $100\pm3^{\circ}$ C x (45min~1hr), loose packing type, or
- (c) $130\pm3^{\circ}$ C x (15~30min), loose packing type

ELECTRIC STATIC DISCHARGE(ESD) PROTECTION

Materials with GaN, InGaN, AlInGaP are STATIC SENSITIVE devices. They will be packed in anti-static bags. ESD protection must be deliberatively observed from the initial design stage. The static -electric discharge may result in severe malfunction of the devices. In the events of manual working in process, make sure the devices are well protected from ESD at any time. Surge before and during handling products.